US COUNTY PERFORMANCE

The Institute for Health Metrics and Evaluation (IHME) at the University of Washington analyzed the performance of all 3,142 US counties or county-equivalents in terms of life expectancy at birth, mortality rates for select causes, alcohol use, smoking prevalence, obesity prevalence, and recommended physical activity using novel small area estimation techniques and the most up-to-date county-level information.

Explore more results using the interactive US Health Map data visualization (http://vizhub.healthdata.org/subnational/usa).

FINDINGS: LIFE EXPECTANCY

Sex	Sainte Genevieve County	Missouri	National	National rank	% change 1980-2014
Female	80.8	80.2	81.5	1289	+2.4
Male	76.1	75.3	76.7	1351	+5.5

life expectancy at birth (years), 2014

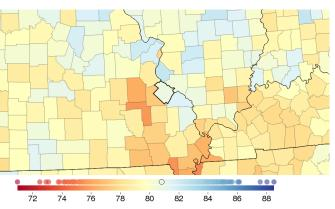


Fig. 1: Female life expectancy, 2014

66 68 70 72 74 76 78 80 82 84

Fig. 2: Male life expectancy, 2014

FINDINGS: ALL-CAUSE MORTALITY

Sex	Sainte Genevieve County	Missouri	National	National rank	% change 1980-2014
Female	696.8	738.9	667.8	1242	-8.3
Male	984.1	1038.3	930.1	1383	-21.2

rate per 100,000 population, age-standardized, 2014

Fig. 3: Female all-cause mortality, 2014

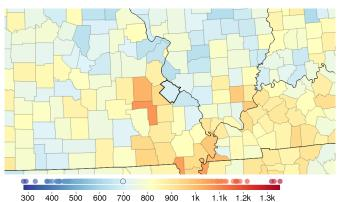
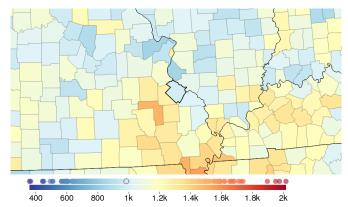


Fig. 4: Male all-cause mortality, 2014

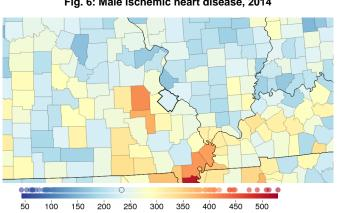


FINDINGS: ISCHEMIC HEART DISEASE

Sex	Sainte Genevieve County	Missouri	National	National rank	% change 1980-2014
Female	141.4	148.8	124.9	1824	-40.3
Male	233.0	227.9	191.5	2116	-44.7

rate per 100,000 population, age-standardized, 2014

Fig. 5: Female ischemic heart disease, 2014 0 50 100 150 200 250 зóо 350



FINDINGS: CEREBROVASCULAR DISEASE (STROKE)

Sex	Sainte Genevieve County	Missouri	National	National rank	% change 1980-2014
Female	46.6	54.1	47.4	998	-26.4
Male	57.6	54.8	48.8	2181	-34.4

rate per 100,000 population, age-standardized, 2014

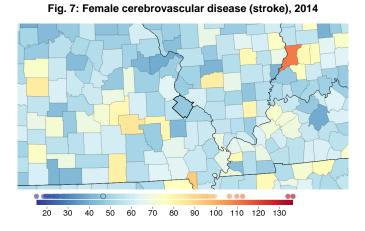


Fig. 8: Male cerebrovascular disease (stroke), 2014

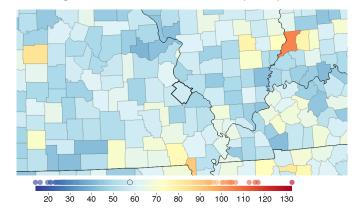


Fig. 6: Male ischemic heart disease, 2014

FINDINGS: TRACHEAL, BRONCHUS, AND LUNG CANCER

Sex	Sainte Genevieve County	Missouri	National	National rank	% change 1980-2014
Female	44.1	52.7	43.8	1208	+60.0
Male	72.3	83.4	67.6	1336	-20.7

rate per 100,000 population, age-standardized, 2014

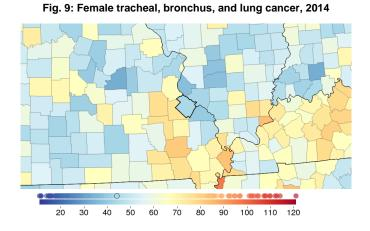
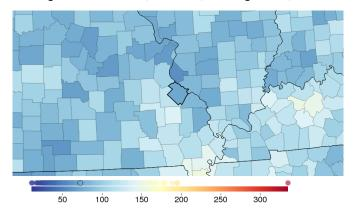


Fig. 10: Male tracheal, bronchus, and lung cancer, 2014



FINDINGS: BREAST CANCER

Sex	Sainte Genevieve County	Missouri	National	National rank	% change 1980-2014
Female	26.3	27.4	25.9	1735	-19.7
Male	0.3	0.3	0.3	1289	-11.6

rate per 100,000 population, age-standardized, 2014

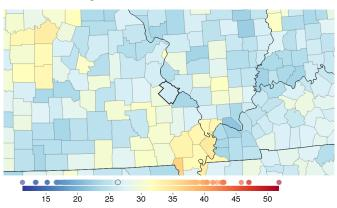


Fig. 11: Female breast cancer, 2014

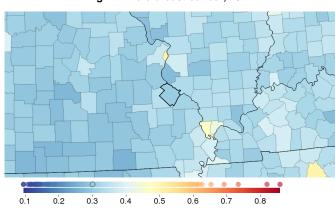
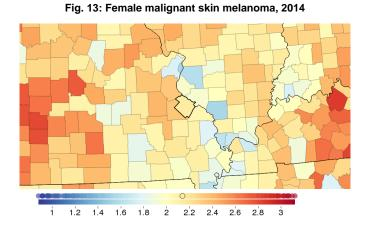


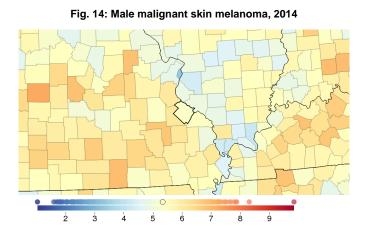
Fig. 12: Male breast cancer, 2014

FINDINGS: MALIGNANT SKIN MELANOMA

Sex	Sainte Genevieve County	Missouri	National	National rank	% change 1980-2014
Female	2.1	2.1	1.9	1664	+2.1
Male	5.3	5.2	4.5	2103	+60.8

rate per 100,000 population, age-standardized, 2014





FINDINGS: DIABETES, UROGENITAL, BLOOD, AND ENDOCRINE DISEASES MORTALITY

Sex	Sainte Genevieve County	Missouri	National	National rank	% change 1980-2014
Female	34.4	51.7	49.6	173	+1.6
Male	48.0	66.1	63.8	294	+17.6

rate per 100,000 population, age-standardized, 2014

Fig. 15: Female diabetes, urogenital, blood, and endocrine diseases mortality, 2014

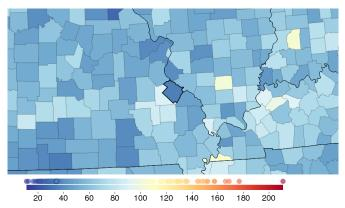
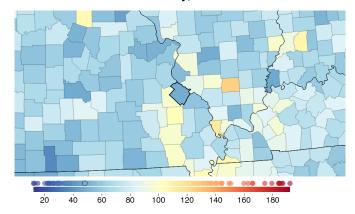


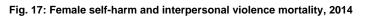
Fig. 16: Male diabetes, urogenital, blood, and endocrine diseases mortality, 2014

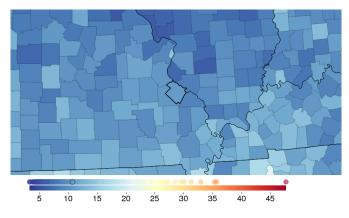


FINDINGS: SELF-HARM AND INTERPERSONAL VIOLENCE MORTALITY

Sex	Sainte Genevieve County	Missouri	National	National rank	% change 1980-2014
Female	10.7	10.3	9.0	2015	+22.7
Male	30.9	37.7	30.9	1355	+2.1

rate per 100,000 population, age-standardized, 2014

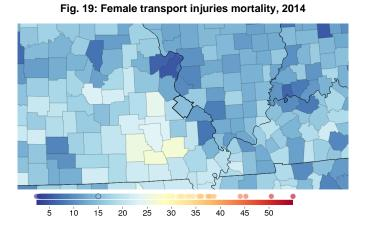




FINDINGS: TRANSPORT INJURIES MORTALITY

Sex	Sainte Genevieve County	Missouri	National	National rank	% change 1980-2014
Female	15.0	10.5	8.1	1902	-18.8
Male	32.1	24.2	19.8	1705	-36.7

rate per 100,000 population, age-standardized, 2014





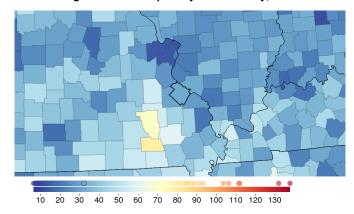
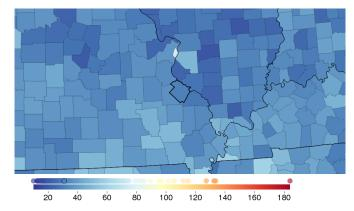


Fig. 18: Male self-harm and interpersonal violence mortality, 2014



FINDINGS: MENTAL AND SUBSTANCE USE DISORDERS MORTALITY

Sex	Sainte Genevieve County	Missouri	National	National rank	% change 1980-2014
Female	12.8	9.9	8.2	2599	+1475.6
Male	17.4	21.1	18.7	1884	+833.1

rate per 100,000 population, age-standardized, 2014



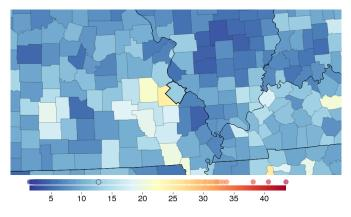
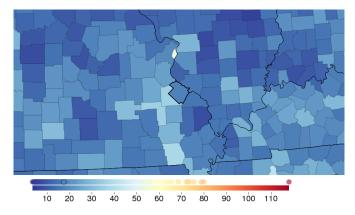


Fig. 22: Male mental and substance use disorders mortality, 2014



FINDINGS: CIRRHOSIS AND OTHER CHRONIC LIVER DISEASES MORTALITY

Sex	Sainte Genevieve County	Missouri	National	National rank	% change 1980-2014
Female	10.3	10.8	11.8	828	+36.7
Male	21.3	20.9	22.2	1391	+20.8

rate per 100,000 population, age-standardized, 2014

Fig. 23: Female cirrhosis and other chronic liver diseases mortality,

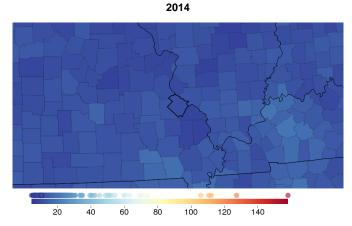
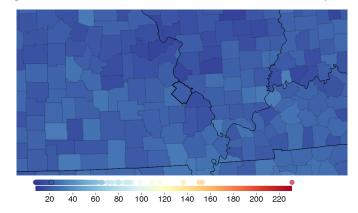


Fig. 24: Male cirrhosis and other chronic liver diseases mortality, 2014

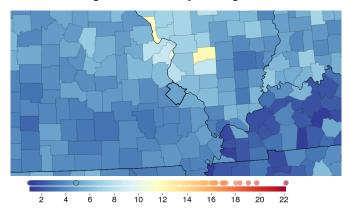


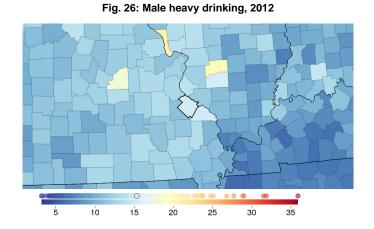
FINDINGS: HEAVY DRINKING

Sex	Sainte Genevieve County	Missouri	National	National rank	% change 2005-2012
Female	4.9	6.1	6.7	1445	+12.3
Male	15.3	11.5	9.9	2945	+27.6

prevalence (%), age-standardized, 2012

Fig. 25: Female heavy drinking, 2012





FINDINGS: BINGE DRINKING

Sex	Sainte Genevieve County	Missouri	National	National rank	% change 2002-2012
Female	11.4	12.8	12.4	1704	-11.3
Male	34.2	27.5	24.5	2901	+8.5

prevalence (%), age-standardized, 2012

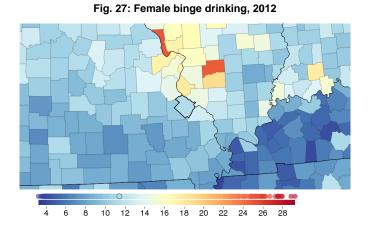
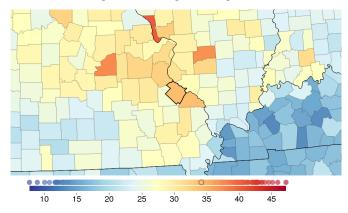


Fig. 28: Male binge drinking, 2012

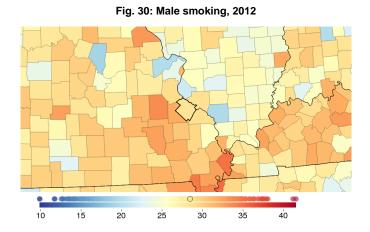


FINDINGS: SMOKING

Sex	Sainte Genevieve County	Missouri	National	National rank	% change 1996-2012
Female	26.9	23.1	17.9	2802	-6.1
Male	28.5	26.5	22.2	2314	-16.8

10 15 20 25 30 35 40

prevalence (%), age-standardized, 2012



FINDINGS: OBESITY						
Sex	Sainte Genevieve County	Missouri	National	National rank	% change 2001-2011	
Female	38.3	38.9	36.1	1501	+27.9	
Male	39.9	36.6	33.8	2546	+37.6	

prevalence (%), age-standardized, 2011

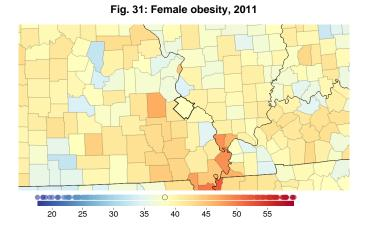
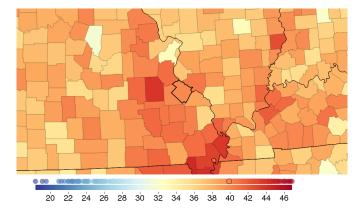


Fig. 32: Male obesity, 2011





FINDINGS: RECOMMENDED PHYSICAL ACTIVITY

Sex	Sainte Genevieve County	Missouri	National	National rank	% change 2001-2011
Female	49.3	50.3	52.6	1713	+9.8
Male	51.1	53.6	56.3	2048	-7.3

prevalence (%), age-standardized, 2011

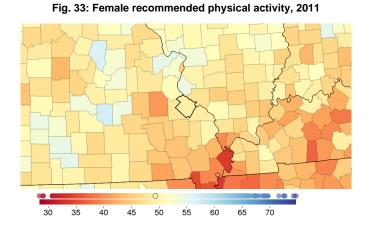
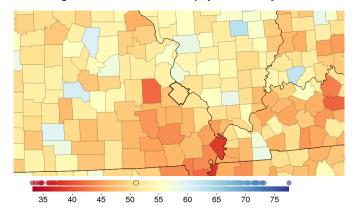


Fig. 34: Male recommended physical activity, 2011



CITATION:

Institute for Health Metrics and Evaluation (IHME), US County Profile: Sainte Genevieve County, Missouri. Seattle, WA: IHME, 2016.

Institute for Health Metrics and Evaluation 2301 Fifth Ave., Suite 600 Seattle, WA 98121 USA Telephone: +1-206-897-2800 E-mail: engage@healthdata.org www.healthdata.org

