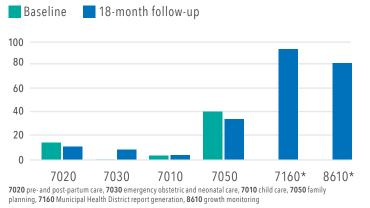
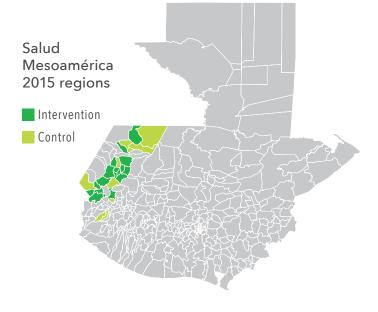
GUATEMALA

Guatemala health facility performance indicators



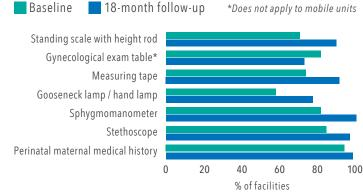
*new intervention, not evaluated at baseline

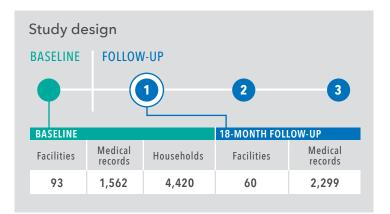


Success stories

7020 selected equipment

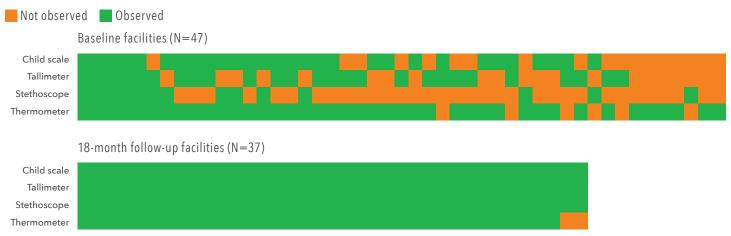
Availability of equipment for pre- and postpartum care





7010 selected equipment

Availability of child health equipment by ambulatory EONC facilities



Source: SM2015 Health Facility Observation Checklist Survey

www.healthdata.org/salud-mesoamérica-2015-initiative



salud mesoamérica **20**15

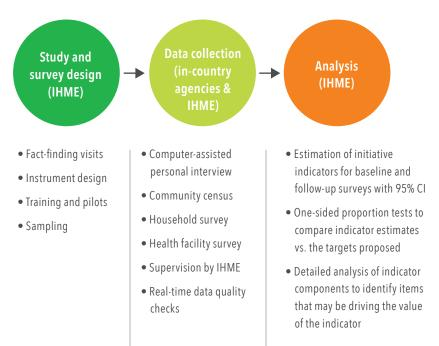


IHME W UNIVERSITY of WASHINGTON **DB**





Activity flowchart



Total data collected

Household and school surveys - baseline only

	Intervention	Control
Censuses	69,273	21,260
Households	15,584	4,641
Women	20,796	3,818
Children	17,780	5,225
Students	924	-

Health facility surveys

Heal

Med

	Baseline		18-month
	Intervention	Control	Intervention
lth facilities	365	114	379
lical records	6,735	2,365	11,273

Regional success stories from SM2015 interventions

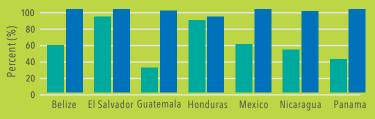
Data from facilities eligible for baseline and 18-month performance indicators

Baseline

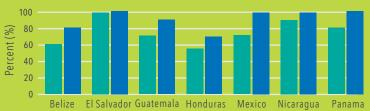
18-month follow-up



Availability of functional equipment: stethoscope for child care

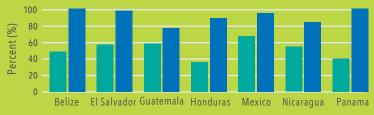


Availability of functional equipment: standing scale



All data from direct observations on the day of the survey.

Availability of functional equipment: lamp for pelvic exam



100 80 Percent (%) 60 40 20 0 Belize El Salvador Guatemala Honduras Mexico Nicaragua Panama

Availability of pharmacy inputs: oral rehydration salts

Availability of pharmacy inputs: albendazole / mebendazole



* Baseline value for El Salvador considers only albendazole